



Expanded Program On Immunization

Expanded Program on Immunization (EPI)



In 1974

The EPI was launched by WHO



Expansion Denotes:

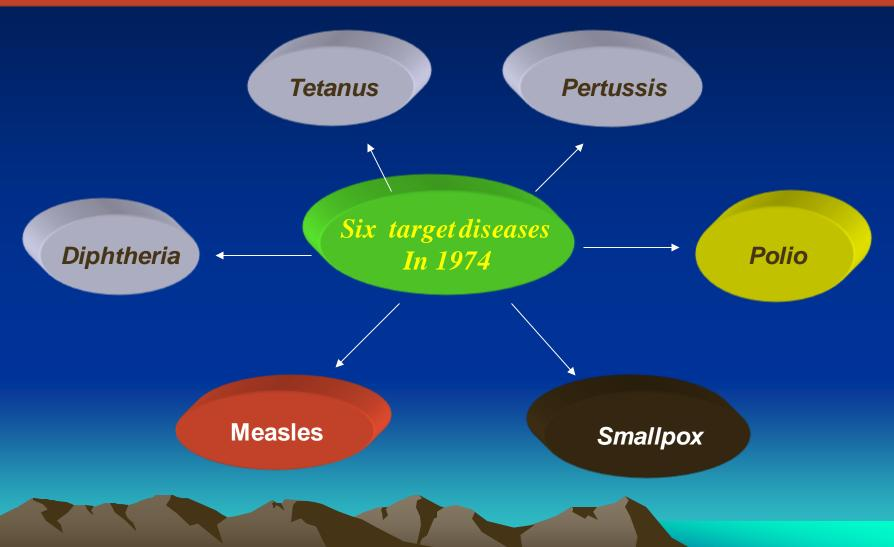


Introduction of additional disease antigens in the vaccine schedule

2

Increase in targets to be covered (children and women)

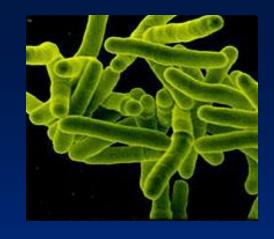
EPI In 1974: less than 5% of children were immunized



The EPI vaccines

BCG

- □ BCG (Bacille Calmette-Guérin)
- ☐ It is a live freeze-dried vaccine which must be reconstituted
- ☐ Administered intra-dermally
- ☐ Using a special needle and syringe.









BCG vaccine

- ☐ It is given at the deltoid region on the left side
- **□** *Dose:* 0.05 ml
- ☐ If given correctly, the injection raises a small "bleb" which looks like the peel of an orange.





Potency of BCG

- ☐ However, the vaccine is only 50%-80% effective against these forms of childhood TB.
- □ BCG offers some protection against leprosy
- but its protection against adult forms of tuberculosis is uncertain.

Booster doses of BCG are not recommended by WHO

Triple vaccine (DTP)

- ☐ The DTP combination vaccine is a liquid vaccine, which <u>must not be frozen</u>.
- ☐ It contains vaccine components against diphtheria, Pertussis*, and tetanus (*whooping cough).
- ☐ The vaccine is given intramuscularly.
- Antero-lateral, right thigh or upper arm
- ☐ Three doses are needed for full protection, at least four weeks apart.

(2, 4, 6 months)

□ Dose: 0.5 ml I. M.





Triple vaccine (DTP)

- □ Other variations include:
 - > DT (with a full diphtheria component),
 - TT (tetanus toxoid alone) for women of childbearing age,
 - Td (with a reduced diphtheria component) for adults.
 - Some countries have substituted acellular pertussis vaccine (aP) for the whole cell pertussis component.




- OPV is a liquid vaccine comprising three serotypes of live attenuated poliovirus.
- ☐ The vaccine is administered orally.
- Dose: 2 drops







- Once opened, vials of OPV can be stored and reused - provided they are kept within the cold chain and not used beyond the expiry date.
- Since 1996, the phased introduction of "vaccine vial monitors" (VVMs) on vials of OPV ensures that health workers can determine whether vaccine has been damaged by heat or is still safe to use



- ☐ There are two kinds of polio vaccine an inactivated injectable polio vaccine (IPV) originally developed in 1955 by Dr Jonas Salk,
- and a live attenuated oral polio vaccine (OPV) developed by
 Dr Albert Sabin in 1961.
- Although both are highly effective against all three types of poliovirus, there are significant differences in the way each vaccine works.

IPV



OPV



- OPV is the vaccine of choice for eradication of poliomyelitis. WHY?
 - ☐ It is less expensive (IPV costs five times as much)
 - and easier to administer than an injectable vaccine.
 - ☐ But the overriding reason is its ability to induce immunity in the gut the key site where poliovirus multiplies, can be shedded in feces for 6 weeks

Injectable polio vaccine (IPV)

- ☐ IPV provides individual protection against polio paralysis
- but is not capable of preventing the spread of wild poliovirus, since it induces only very low immunity in the gut.
- Because of this, IPV cannot be used to eradicate polio.







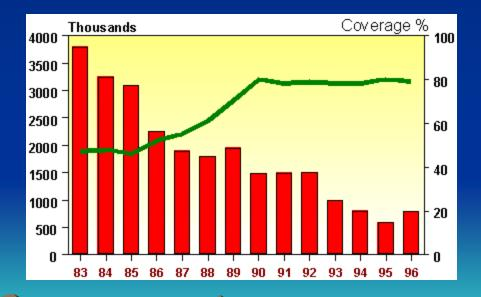
Age	Vaccines	Hepatitis B (He Scheme A	p B) Vaccine *** Scheme B			
Birth	BCG, OPV o *	НерВ1		3 3		
6 weeks	DPT 1, OPV 1, HiB 1	HepB2	Hep B 1	A 7-		
10 weeks	DPT 2 , OPV 2, HiB 2	НерВ3	Hep B 2			
14 weeks	DPT 3, OPV 3, HiB 3		Нер В 3			
9 months	Measles, Vitam in A,					
	Yellow Fever **					
Mothers	Vitamin A – 1 dose at	delivery or with	in 6-8 weeks of delivery			
Women of	TT1 – as soon as possible in pregnancy or as early as possible in childbearing years					
childbearing age,	TT2 – at least 4 weeks after TT1					
and especially	TT3 – at least 6 months after TT2					
pregnant women	TT4 and TT5 – at leas	t one year after	the previous TT dose			

- □ WHO recommends that four doses of OPV should be given before the first birthday.
- ☐ However, additional (supplementary) doses are needed to achieve eradication
- During National Immunization Days (NIDs) in 1997, 450 million children almost two thirds of the world's children under five were given supplementary doses of polio vaccine.

Measles



 Measles is a highly infectious vaccine preventable disease



Measles vaccine

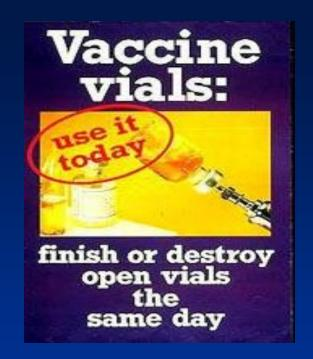
- Measles vaccine is a live attenuated freeze-dried vaccine
- ☐ It is given subcutaneously, at the right arm
- **Dose:** 0.5 ml





Measles vaccine

- Once the vaccine has been reconstituted, it must be protected from the light and kept as cool as possible.
- Any doses remaining in an opened vial at the end of a vaccination session must be discarded.





MMR vaccine

- ☐ The vaccine contains the three live viruses which have been weakened against measles, mumps and rubella
- ☐ It is offered to all children aged 12 months and over.
- A second dose is offered at the time of the preschool booster, if not before.
- The vaccine is very effective and after 2 doses almost 100% of people are protected
- ☐ The dose is: 0.5 ml, subcutaneously, at right arm





Hepatitis B vaccine

- ☐ This liquid vaccine requires three doses intramuscularly, at least four weeks apart. Dose :0.5 ml.
- ☐ It must not be frozen.
- ☐ If transmission of the disease is mainly perinatal (e.g. South East Asia) the earlier schedule is recommended.

otherwise

The vaccine is given at the same time as each dose of DTP.



Hepatitis B vaccine

- ☐ Two kinds of vaccine are available:
 - an inactivated plasma-derived vaccine (available since 1981)
 - ☐ and a more expensive genetically engineered (DNA recombinant) vaccine (on the market since 1986).

Hepatitis B vaccine

- ☐ Hepatitis B vaccine is the first vaccine to be developed against a form of cancer (liver cancer)
- ☐ More than 2 billion people alive today have at some time in their lives been infected with hepatitis B virus (HBV).
- Of these, about 350 million remain chronically infected carriers a ticking time bomb that can transmit the disease for many years before going on to develop cirrhosis of the liver or liver cancer.
- Every year there are about 4 million acute clinical cases of hepatitis B and about a million deaths.
- Primary liver cancer caused by hepatitis B is now one of the principal causes of cancer death in many parts of Africa, Asia, and the Pacific Basin.

Vitamin A deficiency

- Within immunization programs,
 - vitamin A can be given to mothers immediately after birth (to enrich breast milk),
 - □ to young children receiving routine immunization or during campaigns,
 - and as part of treatment of measles cases.
- □ Vitamin A supplement, as part of EPI, is given along with measles vaccine
- □ Two doses of vitamin A (100,000 IU) are usually administered at 9th and 18th months of age

Vitamin A deficiency

- ☐ By combining vitamin A with measles vaccine, WHO aims to benefit children in two ways.
 - [1] By offering two interventions instead of one: the service is more efficient, is seen to be more attractive, and vaccine coverage rises thus further reducing the incidence of measles.
 - [2] By raising the vitamin A status of high risk infants: not only does the measles case fatality rate fall, but there is a reduction in overall mortality.

Immunization schedule recommended by WHO "EPI"

Age	Vaccines	Hepatitis B (He Scheme A	p B) Vaccine *** Scheme B		
Birth	BCG, OPV o *	Нер В 1			
6 weeks	DPT 1, OPV 1, HiB 1	НерВ2	Hep B 1		
10 weeks	DPT 2 , OPV 2, HiB 2	НерВз	Hep B 2		
14 weeks	DPT 3, OPV 3, HiB 3		Hep B 3		
9 months	Measles, Vitam in A,				
	Yellow Fever **				
Mothers	Vitamin A – 1 dose at delivery or within 6-8 weeks of delivery				
Women of	TT1 – as soon as possible in pregnancy or as early as possible in childbearing years				
childbearing age,	TT2 – at least 4 weeks after TT1				
and especially	TT3 – at least 6 months after TT2				
pregnant women	TT4 and TT5 – at least one year after the previous TT dose				

HepB vaccination schedule

Age	# of Doses	Schedule	Dose Recombivax HB*	Dose Energix- B**
Infants with HBsAg- negative mother	3	0 to 2, 1 to 4, and 6 to 18 months	5.0 μg (0.5 mL)	10 μg (0.5 mL)
Infants with HBsAg-positive mother	3	Hepatitis B immune globulin and vaccination within 12 hours of birth, then vaccine at 1 to 2 and 6 months	5.0 μg (0.5 mL)	10 μg (0.5 mL)

Vaccine Contraindications



1

All EPI antigens are safe and effective when administered simultaneously

but at different sites

2

Doses of the vaccine at less than the recommended 4 weeks interval may lessen the antibody response.

They should not be counted as part of the primary series

Lengthening the interval between the doses of the same vaccine leads to

higher antibody levels

However it is important to complete the primary series early on before the age of high risk of infection

3

Live attenuated vaccines generally produce long lasting immunity through a single dose

(e.g. 95% of recipients will respond to a single dose of measles; a second dose of

MMR assumes 100% protection)

4

In Inactivated and killed vaccines, the first dose does not provide protection. The protective immune level develops after the

 2^{nd} or 3^{rd} dose.

Periodic boosting is required

5



Children with HIV infection should not receive live attenuated vaccines

6

(However, Measles vaccine must be given)



Tetanus immunoglubulin (250 IU) must be given to babies:

- ☐ Born outside hospitals
- ☐ Seen within 10 days of delivery
- ☐ Whose mothers were not given at least two documented doses of tetanus toxoid during pregnancy

Absolute contraindicatios to immunizations

History of anaphylactic reaction following ingestion of eggs is a contraindication to vaccines prepared in hen's eggs (e.g. yellow fever and influenza vaccines

Absolute contraindicatios to immunizations

2

Subsequent doses of pertussis vaccine are absolutely contraindicated if:

- 1. The child Suffers from fever of 40.5 degree Celsius not due to other causes (within 48 hours)
- 2. Collapse or shock
- 3. Convulsions with or without fever within 3 hours of vaccination

Absolute contraindicatios to immunizations

HIV infection is an absolute contraindication to administration of live

attenuated vaccine

(However, routine vaccination with measles vaccine is a must as early as possible (6 month of age), in addition to the scheduled dose at nine months)

Pregnancy:

The only vaccine that can be administered during pregnancy is TT

2

Severe illness that needs hospitalization

3

Immuno-suppression

Live attenuated vaccines should not be given during intake of immunosuppressant therapy, leukamia, lymphoma, or cancer

4

Recent receipt of blood as it contains antibodies that neutralize the vaccine antigens

It is recommended to postpone vaccination 14-21 days after the receipt of blood

The strategy for vaccine delivery

1. The static immunization strategy

Immunization services are provided through PHC centers, hospitals, and vaccine qualified clinics

2. The national immunization days (NIDs)

This is a periodic immunization of all the eligible targets in a defined age group over a large geographic area, and within a short period of time

(e.g 2 doses of polio during 1-3 days to be repeated after 4-6 weeks)

3. The outreach immunization service

The health team identify the risk areas in order to vaccinate the targets at their residence

False contraindications to immunization

- 1. Minor ilnesses e.g. URT or diarrhoea with low fever
- 2. Allergy e.g. asthma, hay fever, ...etc
- 3. Premature or small for date infants
- 4. Malnutrition
- 5. Child being breast fed
- 6. Family history of convulsions
- 7. Treatment with antibiotics
- 8. Dermatosis, or localized skin lesion
- 9. Chronic disease of the heart, lungs, kidneys or liver
- 10 Stable neurological condition e.g. Down's syndrome
- 11. History of Jaundice at birth