- 1. ●Epithelium and side of ulcer ■margin
- 2. •Tethring •dimbling
- 3. PVD MC atherosclerosis
- 4. ●Piiting oedema except ■Lymphatic
- 5. ●The end of bed ■abdominal symmetry
- 6. Retrosternal chest pain expet Osephgeal rupture 2-pulmonary embolism 3\_angina
- 7. Hematmesis vomiting coffe ground?
- 8. Spleeomegaly expet start to examin from LIF
- 9. •Normal palable in abdominal examination inguinal lymph node
- 10. Cause of dullness expet ■Intestinal obstruction [resonance due to swallowed air]
- 11. Brest risk factor most important 1-gentic 2\_being female 3.age
- 12. •20 y female her mother dX with breast cancer at 31 died and her sister Dx at 29 most implications significane associated with cancer
- 13. ●PVD chronic state ■Paralysis
- 14. Man with previous DVT in Right Leg now has ulcer Irregular edge sloping edge [venous ulcer mean heal]
- 15. All cause of increase 1st heart sound expet <a>LOng PR interval</a>
- 16. ●All are true except ■penmonia and plural effusion cause Increas vocal resonance [effusion decreased]
- 17. Jaundice wrong uncojugated cause clay stool with dark urin
- 18. Wronge statement Mitral regurgitation cause ejection systolic murmer[mini osci open snap with mitral stenosis in mid diastolic murmer]
- 19. Radio femoral delay aortic coartication
- 20. ●Mennorhgea ■80 ml
- 21. Normal beat **5**60 100
- 22. •Central cyanosis except eleft to right shunt [any thing cause increase in deoxyhemoglopin concentration cause cyanosis]
- 23. •TRUE statement •transmitted Thrill moderate to sever
- 24. 2ry dysmenorrhea endometriosis
- 25. Cripitation [crackles] in •
- 26. All associated with infective endocarditis except skolionychia [spoon shape associated IDA]
- 27. Consual reflex pubel contraction when light in other pubil
- 28. •Cant breath when lying flat \*supine \*■Orthopnea
- 29. Dyspnea awake from sleep paraxomal dyspnea
- 30. •Unilateral pubil dilitation not response to light occlumotor nerve palsy?? (true is optic nerve )
- 31. ●Not cause splenomegaly ■SCA
- 32. ●Intermittent claudication ■???????
- 33. All cause wheeze expet

COPD

**Bronchial Asthma** 

ابتعمل] Heart failure

## اظن الجؤاب Pulmonary fibrosis

- 34. Felling Thrill grade 4 murmer
- 35. ●Loud with Thrill ■grade 4
- 36. Thyrotoxosis most system affected (according to the doctors its CVS)
- 37. ●Drug induce Cough □angiotensin inhibtor [ABE I we will replace it by ARBs to devoid SE]
- 38. Druge induce syncope except Beta agonist [which cause Palpitation]
- 39. ●TRUE about JVP decreased with inspiration
- 40. Wrong about JVP praped outward movement
- 41. ●Site to hear pulmonary valve ■2ed left sternal border
- 42. •TRUE milking test for IVC and portal HTN
- 43. Abdominal rigidty diffuse peritonitis
- 44. Vision test 20/30 mean \*\*\*
- 45. Radiology \*\*\*true is :MRI is non compitable prothesis
- 46. Symptoms of hyperthyrodisim exept: constipation
- 47. Intraabdominal fluid: shifiting dullness
- 48. Not a tip of health: express hand gestures
- 49. Internal jugular nerve BECAUSE :valve less
- مو متأكدة لو اجا بالحرفية 50. All true about spleen expet :ballotable test
- 51. Something you do :explain your roll
- 52. Something you not to do :asking about personality problem
- 53. Obese: 30-39
- 54. All cause systolic Murmer expet : Austin flint murmer
- 55. Thyroid swelling true: movable with swallowing ?????
- 56. Mediastinal mass expet: carotid bruiti[I guess its should be thyroid brui] ?????
- 57. Wronge statement.. Liver Upper edge in mid axillary [true mid clavicular]
- 58. ALL in PT profile except Social habiut
- 59. Stereotyping meaning
- 60. Best hearing with diaphragm 

  ☐ 1st and 2ed
- 61. PVD risk factor ☐ Female?
- 62. Motor except vibration sence
- 63. Difference between vesicular breathing and Bronchial breathing
- 64. Trachal deviation
- 65. ALL are sign of infection expet coldness peripheral
- 66. Wronge about JVP □ has one peak
- 67. Barrel deformity definition
- 68. Wronge statement Positive burger test mean pallor
- 69. Hirstusm not by □liver disease
- باقى الخيارات وصف للشرابين (جمل خطأ) 70. Arterial pulse normL Range
- 71. Jvp raises with abdominal pressure
- 72. Jvp above the sternal notch normal by 9 cm
- 73. S3 and S4 statement
- 74.

- 76. U
- 77. U
- 78. U
- 79. 4
- 80.

## Mini osci



goiter associated with all except :

lodin defecioncy
 Thyrotoxicosis
 Malignancy
 Pregnancy "xxxxx

Malnutrition



name :

Peudo orange

2.



the floor of this ulcer :

Muscle and tendon \*\*\*\*

Blue tissue

Healthy granulation tissue

Gangrne tissue

3.

4.

5.

6.

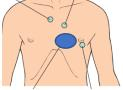


causes:

Lipid deposition .



name : Cornea arcus



area of auscultation : Tricuspid valve

7. name:



scoliosis

8.



Collapsing pulse



9.

flapping tremor in all expet : Hyperglycemia ( حتعمل co2 retention by cause Komsomol breathing due to acidosis by lactic acid ) \*\*\*\* Alcohl

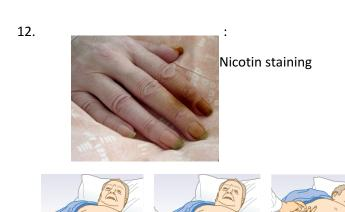
10.



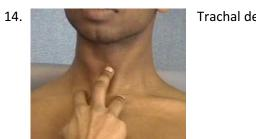
Pectus carinatum



insicionشبه الصورة وطالب اسم Midline inscion



:shifiting dullness



Trachal deviation



vitiligo . 15.



marfan syndrome



melanoma

18.



7<sup>th</sup> nerve pulsy

19. gynachomastisia associated with liver cirrhosi





## 20. 15 sec

## 22\_left sternoclidiomastoid



Fig. 11.14 Testing the trapezius and left sternocleidomastoid muscles. (A) Trapezius. (B) Left sternocleidomastoid.



23\_ Fig. 6.135 F Dorsalis pe 24\_



r hallucis longus transillumination test



25 \_

Jaundice associated with expet :

PAncreatic

Cholengitis \*\*\*\*



26\_ venous ulcer



TRUE about Mid diastolic murmer associated with open snap



28\_

Not cause by chronic bronchitis 29\_cynosis :anemia is difficult to seen

30 \_symptoms associated with arterial ulcer exepet :granulation