

L VII









Biostatistics consist of

1-Collection of data .

2-Presentation of data .

3- Estimation of data

Data is


DATA

- one of the most important and vital aspect of any research studies.
- -the basic unit in statistical studies
- every research is based on data which is analyzed and interpreted to get information.


Data can be quantitative or qualitative values of a variable

Need of Data Collection

- To get information for analysis.
- To get idea about real time situation.
- For comparison between two situation.



Statistics is a tool for converting *data* into *information*:



where does *data* come from?

How is it gathered?

How do we ensure its **accurate?**

Is the data reliable?

Is it **representative** of the population from which it was drawn?

Factors Should To Be Considered Before Collection Of Data

- Objective and scope of the enquiry
- Sources of information
- Technique of da collection
- Unit of collection

A COLLECTION TECHNIQUES

Primary data collection
Data is collected by researcher himself

•Data is gathered through questionnaire, interviews, observations etc. Secondary data collection •Data collected, compiled or written by other researchers

eg. books, journals, newspapers •Any reference must be acknowledged

Each type has its own weaknesses and strengths

PRIMARY DATA

Data Collection Techniques Primary Secondary data

- 1-Primary data means original
- 2--collected for the first time
- 3-collected from the **original source first** hand.
- 4- It is real time data,
- 5- collected by **researcher himself**.
- 6-collected specially for the purpose in mind to address
- (treat, talk to)the research problem
- 7-questions are meaningful to the purpose



8-uses surveys, experiments or direct observations

- 9-has not been published yet
- 10-has not been changed or altered by human beings;
- 11-its validity is greater than secondary data.
- 12--more **reliable**, authentic and objective.

•IMPORTANCE OF PRIMARY DATA

Importance of Primary data cannot be neglected. A research can be conducted without secondary data but

a research based on only secondary data is least reliable and may have biases because secondary data has already been manipulated by human beings.

In statistical surveys it is necessary to get information from primary sources and work on primary data

Validity is

- one of the major concerns in a research.
- The quality of a research that makes it trustworthy and scientific.
- the use of scientific methods in research to make it logical and acceptable.
- •For example,
- does an intelligence test really measure intelligence?
 Does a self-esteem scale really measure self-esteem
 Reliability
- is the certainty that the research is enough true to be
- trusted on. Reliability is the certainty that the research is

Primary data can be relied on because you know where it came from and what was done to it. Its like cooking something yourself. You know what went into

METHODS USED TO COLLECT PRIMARY SOURCE DATA

- 1. Interviews
- 2. Questionnaires
- 3. Survey
- 4. Experimentation
- 5. Case Study
- 6. Observation



SOURCES OF PRIMARY DATA

- Sources for primary data are
 - limited and at times
- it becomes difficult to obtain data from primary source
 because of either
- scarcity (shortage or lack) of population or
 lack of cooperation.
- Following are some of the sources of primary data.
 - **1. Experiments**
 - 2. Survey
 - 3. Interview

SOURCES OF PRIMARY DATA

SOURCES OF PRIMARY DATA Experiments Survey Interview

• Experiments

- Experiments require an artificial or natural setting in which to perform logical study to collect data.
- more suitable for medicine, and for other scientific studies.
- In experiments the experimenter has to keep control over the influence of any extraneous variable on the results.

•SOURCES OF PRIMARY DATA •Experiments •Survey •Interview

SOURCES OF PRIMARY DATA

Survey

- Survey is most commonly used method in social sciences, management,
- •Surveys can be conducted in different methods.

Health Surveys

- should be population-based Survey
- 1-for investigating of **factors** affecting **H**
- 2 Surveys related to administrative of H. Services

Health Surveys

SOURCES OF PRIMARY DATA
Experiments
Survey
Interview

- should be population-based Survey
 - 1-for investigating of **factors** affecting **H** and disease , environment, nutrition etc..
- studying the natural history of disease and factors affecting

Population surveys

H survey needs sample technique H survey could be cross sectional, longitudinal, descriptive, analytic or both 2 Surveys related to administrative of H. Services uses of H. services, evaluation of population needs & evaluation of medical care.

Survey Methods

1-H. interview survey face-to-face survey.

- 2-H. examination survey.
- 3-H. records survey.

4-Mailed questionnaire survey

Questionnaire

• is the most commonly used method in survey

Questionnaires are list of questions either;

an **open**-ended **close** –ended

for which the respondent give answers.

Questionnaire can be conducted via

- telephone,
- mail,

- live in a public area, or
 - in an institute,
 - electronic mail or through
- fax and
 - other methods.

The most common data collection instrument

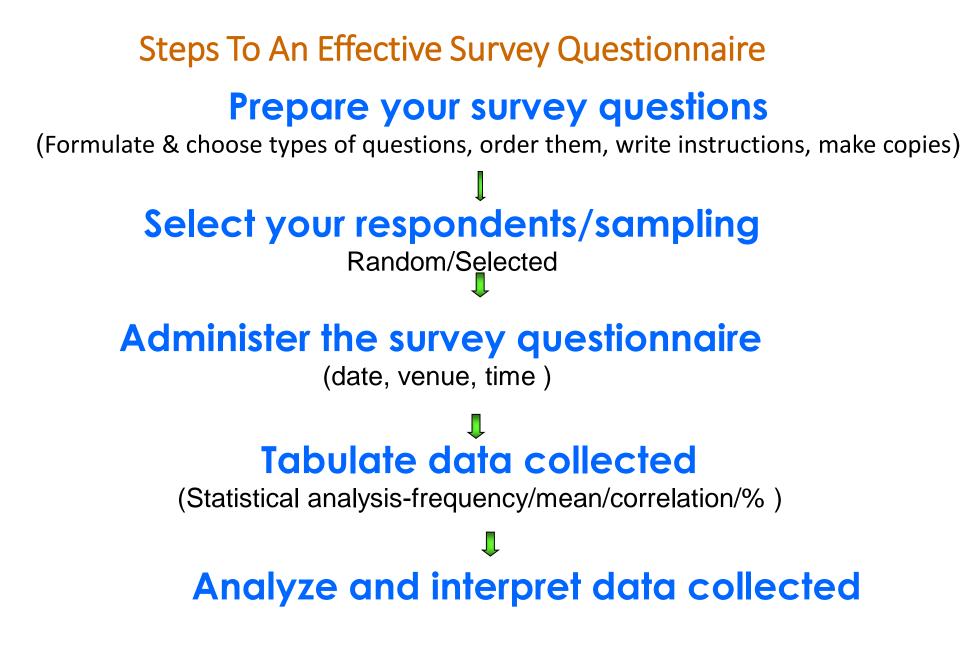
Useful to collect information

Survey Questionnaire

Should contain 3 elements: 1. Introduction – to explain the objectives 2. Instructions – must be clear, simple language & short 3. User-friendly – avoid difficult or ambiguous questions

2 Basic Types of survey questions:

- 1. Open-ended Questions
 - Free-response
 - (Text Open End)
 - Fill-in relevant information
 - 2. Close-ended Questions
 - Dichotomous question
 - Multiple-choice
 - Scale
 - Categorical
 - Numerical



Advantages Of Primary Research

- Targeted Issues are addressed
- Data interpretation is better
- Efficient Spending for Information
- Decency or purity of Data.
- Proprietary or ownership Issues
- Addresses Specific Research Issues
- Greater Control.

Disadvantages of Primary Research

- •High Cost
- •Time Consuming
- Inaccurate Feed-backs
- More number of resources is required

Secondary Data

- Secondary data are those that have already been collected by others.
- These are usually in journals, periodicals, dailies, research publications, official records etc.
- Secondary data may be available in the published or unpublished form. When it is not possible to collect the data by primary method, the investigator go for Secondary method.
- This Data collected for some purpose other than the problem at hand.



11

SECONDARY DATA

Secondary data is the data that has been already collected by others

and readily available from other sources.

may be obtained from many sources is being reused

Primary Data is gathered by people who can focus directly on the purpose in mind

Secondary data doesn't have the privilege of this focus

Importance Of Secondary Data

- •Secondary data can be less valid but its importance is still
- there
- •Sometimes it is difficult to obtain primary data.
- •Sometimes primary data does not exist in such situation one has to confine (lock up, close) the research on secondary data.
- •the respondents are not willing to reveal information
- •so such secondary data can be sufficient

Sources Of Secondary Data

•Secondary data is often readily available.

•Availability of secondary data has become much easier after the expense of the electronic media and internet.

Published Printed Sources

Their credibility مصداقية depends on many factors.
 on the writer, publishing company and time and date when published.

New sources are preferred and old sources should be avoided

SOURCES OF SECONDARY DATA cont..

- Census
- Registration of Vital Events
- Hospital and Health Record
- Disease registration
- Other H.S records
- * Environmental health data
- H. man power statistic
- Epidemiological surveillance.

SOURCES OF SECONDARY DATA cont..

- **<u>Census</u>** : An important source of HI <u>defined by U.N</u>.
- The total process of collecting, compiling & publishing.
 Demographics ,Economic and social data pertaining at a specified time or times to all country so
- census is a massive process
- undertaking (mission مهمة) to contact every member of the population in a given time,
- ✤ and collect a variety of information .

It needs

- a considerable organization
- vast preparation and
- several years to analyze the result

It is taken in most countries of the world, at a regular intervals usually every 10 years²⁹

Registration of Vital Events

e.g. Birth, death and marriages

whereas census is intermitted counting of population vital events keeps a continuous cheek on demographic changes .

Hospital and Health Record

Basic and primary source of information about disease which

is prevalent in the community

drawback

- constitute only the tip of the iceberg of disease only those patients who seek medical care
- mild case may not attend
- The admission policy may vary

•<u>Usefulness</u>

- •H.care activities,
- utilization hospital
- discharging sheath contain useful information
- diagnosis,
- medical, surgical procedures
 complication ,
- •length of stay,
- laboratory data

Disease registration;

- •give duration of illness,
- case fatality and survival.
- •These information allow follow-up of pt.
- provide continues account of the frequency of disease ,
- natural course of disease , especially chronic disease

Other H.S records;

Hospital out-pt. department.

•MCH center, BW, W, Height, Immunization,

arm circumference, disease

•School H record,

•DM & Hypertension clinic

draw back;

it is only related to certain segment of population

Environmental health data;

identification and **quantification** of factors causative of disease . eg.

Air, water, noise,

food additive , industrial toxicants,

inadequate west disposal

H. man power statistics;

no. of physicians, dentists, Pharmacies nurse.... Classified into age , sex specialties

Epidemiological surveillance;

In many countries where there is endemic diseases, special control/ eradication programs have been insulated. as part of these program, surveillance system are often set –up, to report on the Occurrence new cases and Efforts to control the disease these program had yielded a considerable morbidity and mortality rate for specific disease

E.g. control program against COVID 19. TB, Malaria, Dengue fever ,etc.

Advantages Of Secondary Data

- Ease of Access
- Low Cost to Acquire
- •Clarification of Research Question
- May Answer Research Question
- May Show Difficulties in Conducting Primary Researching

Disadvantages Of Secondary Data

There are some disadvantages to using secondary research.

- Quality of Research
- Not Specific to Researcher's Needs
- Incomplete Information
- Not Timely

Difference between Primary and Secondary Data

| Primary Data | Secondary Data |
|------------------------------------|---------------------------------------|
| Real time data. | Past data. |
| Sure about sources of data. | Not sure about sources of data. |
| Help to give results/finding. | Refining the problem. |
| Costly and Time consuming process. | Cheap and No time consuming process. |
| Avoid biasness of response data. | Can not know in data biasness or not. |
| More flexible. | Less Flexible. |



Now is up to you!