

Chapter 15

Acid-Base Equilibria

Section 15.1 Solutions of Acids or Bases Containing a Common Ion



Common Ion Effect

- Shift in equilibrium position that occurs because of the addition of an ion already involved in the equilibrium reaction.
- An application of Le Châtelier's principle.

Section 15.1 Solutions of Acids or Bases Containing a Common Ion



Example:

$$HCN_{(aq)} + H_2O_{(I)} \implies H_3O^+_{(aq)} + CN^-_{(aq)}$$

- Addition of NaCN will shift the equilibrium to the left because of the addition of CN⁻, which is already involved in the equilibrium reaction.
- A solution of HCN and NaCN is less acidic than a solution of HCN alone.



Key Points about Buffered Solutions

- Buffer solutions resist a change in pH.
- They are weak acids or wek bases containing a common ion.
- OR Buffers are mixtures of:

A weak acid and its conjugate base

OR A weak base and its conjugate acid

 For a good buffer, both components should be of high concentrations.



Henderson-Hasselbalch Equation:

Consider the general weak acid equilibrium below:

$$HA_{(aq)} \rightleftharpoons H^{+}_{(aq)} + A^{-}_{(aq)}$$

$$Ka = \frac{[H^{+}][A^{-}]}{[HA]}$$

$$[H^{+}] = Ka \frac{[HA]}{[A^{-}]}$$

$$pH = pKa + \log \frac{[A^{-}]}{[HA]}$$

 For a particular buffering system (conjugate acid-base pair), all solutions that have the same ratio [A⁻] / [HA] will have the same pH.



■ For the general weak base/conjugate acid buffer, B/HB⁺:

$$B_{(aq)} + H_2O_{(aq)} \rightleftharpoons HB_{(aq)}^+ OH_{(aq)}^-$$

$$K_b = \frac{[HB][OH^-]}{[B]}$$

$$[OH^-] = K_b \frac{[B]}{[HB^+]}$$

$$pOH = pK_b + \log \frac{[HB^+]}{[B]}$$

For a particular weak base/conjugate acid buffer, the pOH is a function of the ratio of the concentrations of HB⁺/B.



What is the pH of a buffer solution that is 0.45 *M* acetic acid $(HC_2H_3O_2)$ and 0.85 M sodium acetate $(NaC_2H_3O_2)$? The K_a for acetic acid is 1.8×10^{-5} .

X

 $CH_3COONa_{(aq)} \rightarrow CH_3COO^-_{(aq)} + Na^+_{(aq)}$

0.85 M

 $CH_3COOH_{(aq)} \longrightarrow H^+_{(aq)} + CH_3COO^-_{(aq)}$ 0.45 - x X

 $K_a = [H^+][CH_3COO^-]/[CH_3COOH]$

 $[H^+] = x$; $[CH_3COO^-] = (x + 0.85 \text{ M}) \approx 0.85 \text{ M}$

 $[H^+] = K_a([CH_aCOOH]/[CH_aCOO^-]$

 $= (1.8 \times 10^{-5})(0.45/0.85) = 9.53 \times 10^{-6}$

 $pH = -\log(9.53 \times 10^{-6}) = 5.02$ acidic



Addition of strong acid to a buffer solution:

- ▲) Calculate the pH of a buffer solution that is 0.50 M acetic acid and 0.55 M sodium acetate? $K_a = 1.75 \times 10^{-5}$.
- B) Calculate the change in pH of the buffer in (A) when 0.480 g NaOH is added to 1 L of the buffer?
- C) Calculate the change in pH of the buffer in (A) when 0.480 g NaOH is added to 1 L of H_2O ? Comment on the results.

<u>Solution</u>:

A)
$$pH = pK_a + \log \frac{[A^-]}{[HA]} = -\log(1.75 \times 10^{-5}) + \log 0.55/0.50$$

= + 4.76 + 0.041 = 4.80



Upon addition of 0.48g NaOH to 1 L of the buffer:

0.48 g = 0.012 mol. NaOH, the volume of the solution is 1.0 L.

NaOH will react with the acidic part of the buffer with 1:1 ratio, so the $[CH_3COOT]$ will decrease by 0.012 M and $[CH_3COOT]$ will increase by 0.012 M.

 $OH^- + CH_3COOH \rightarrow CH_3COO^- + H_2O$

 $[CH_3COOH] = 0.50 - 0.012 = 0.488 M$

 $[CH_3COO^-] = 0.55 + 0.012 = 0.562 M$

$$[H^{+}] = K_a \frac{[HA]}{[A]} = (1.75x10^{-5}) \frac{0.488}{0.562} = 1.52x10^{-5}$$

pH = - log (1.52x10^{-5}) = 4.82
 Δ pH = 4.80 - 4.82 = 0.020



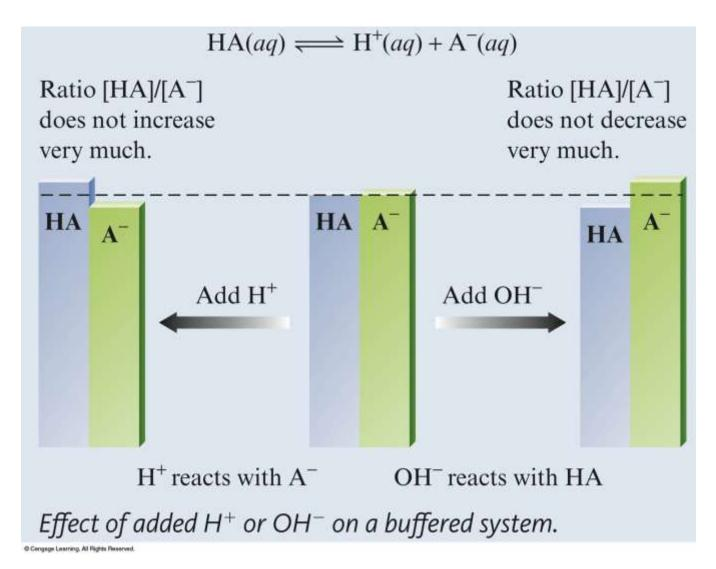
C) Upon addition of 0.48g NaOH to 1 L of water:

- 0.48 g = 0.012 mol. NaOH, the volume of the solution is 1.0 L.
- [OH⁻] = 0.012 M, so,
- $[H^+] = 1 \times 10^{-14} / 0.012 = 8.33 \times 10^{-13}$
- $pH = -\log(8.33 \times 10^{-13}) = 12.08$
- $\Delta \text{ pH} = 7.00 12.08 = -5.08$

<u>Comment</u>: compare the change in pH in both cases B and C.

BUFFERS RESIST ADDITION OF BASES AND ACIDS THEY MAINTAIN THEIR pH.







Weak base/conjugate acid buffer. (NH_3/NH_4^+) , pH = ? $pOH = pK_{h} + log(acid/base)$ <u>Then</u>, pH = 14.0 - pOH<u>Example</u>: NH_3/NH_4^+ Buffer ; $K_h = 1.8 \times 10^{-5}$ Calculate the pH of a buffer of 0.25 M NH_3 and 0.40 M NH_4Cl ? $NH_4Cl_{(aq)} \rightarrow NH_4^+_{(aq)} + Cl_{(aq)}^-$ (strong electrolyte) 0.40 M $NH_{3(aq)} + H_2O_{(aq)} \longrightarrow NH_4^+ + OH_{(aq)}^-$ (weak base) At eq.: (0.25M - x)X $[OH^{-}] = (K_{b})[NH_{3}]/[NH_{4}^{+}] = (1.8 \times 10^{-5})(0.25)/(0.40) = 1.125 \times 10^{-5} M$ $pOH = -\log(1.125 \times 10^{-5}) = 4.95$ pH = 14.00 - 4.95 = 9.06(basic) Or Calculate $[H^+] = 1 \times 10^{-14} / [OH^-]$ the pH



Buffer Solution Characteristics

- Buffers contain relatively large concentrations of a weak acid and corresponding conjugate base.
- Added H⁺ reacts to completion with the weak base.
- Added OH⁻ reacts to completion with the weak acid.



Buffered Solution Characteristics

- The pH in the buffered solution is determined by the ratio of the concentrations of the weak acid and conjugate base. As long as this ratio remains virtually constant, the pH will remain virtually constant. This will be the case as long as the concentrations of the buffering materials (HA and A⁻ or B and BH⁺) are large compared with amounts of H⁺ or OH⁻ added.
- Buffer Capacity.
- Resist dilution.

Section 15.4 *Titrations and pH Curves*



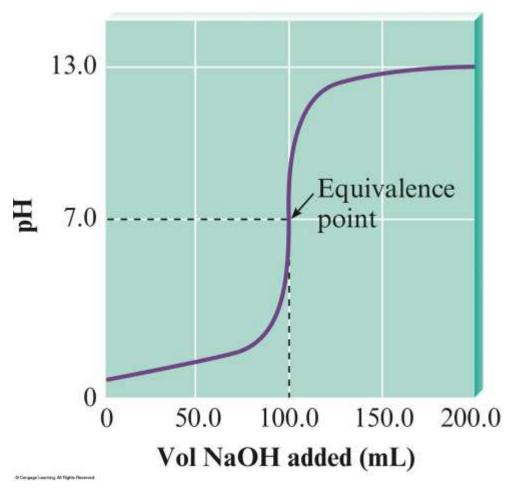
Titration Curve

- Plotting the pH of the solution being analyzed as a function of the amount of titrant added.
- Equivalence (Stoichiometric) Point point in the titration when enough titrant has been added to react exactly with the substance in solution being titrated.

Section 15.4 *Titrations and pH Curves*



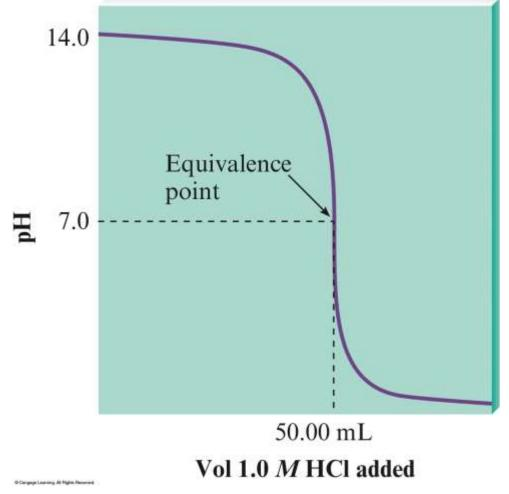
The pH Curve for the Titration of 50.0 mL of 0.200 M HNO₃ with 0.100 M NaOH



Section 15.4 *Titrations and pH Curves*



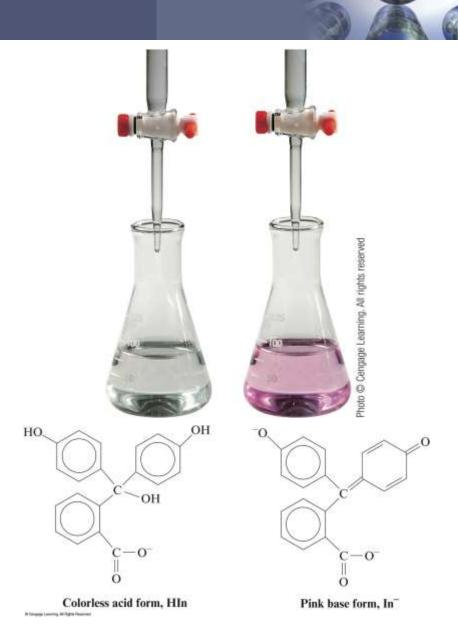
The pH Curve for the Titration of 100.0 mL of 0.50 *M* NaOH with 1.0 *M* HCI






- Marks the end point of a titration by changing color.
- The equivalence point is not necessarily the same as the end point (but they are ideally as close as possible).

The Acid and Base Forms of the Indicator Phenolphthalein



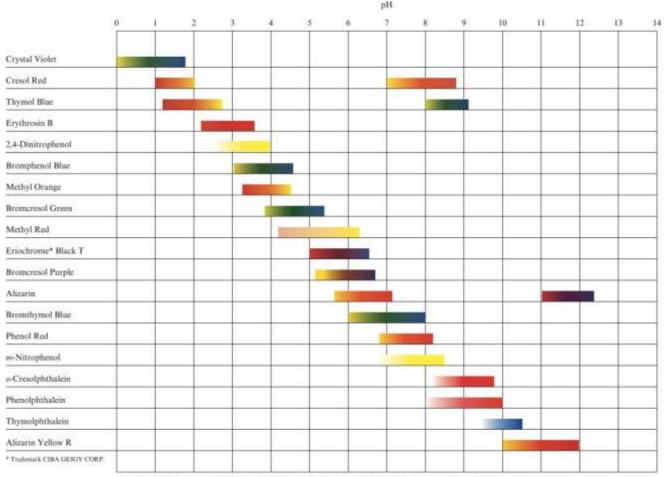


The Methyl Orange Indicator is Yellow in Basic Solution and Red in Acidic Solution





Useful pH Ranges for Several Common Indicators



The pH ranges shown are approximate. Specific transition ranges depend on the indicator solvent chosen.

O Cergage Learning, All Flights Reserved.