Wateen Archive Group (7)



Diagnosis?

A. SCFE 🔽

B. Perthes



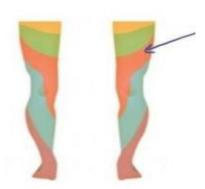
2- diagnosis?
Burst fracture ✓



3- One of the following jerks is related to an injury of the dermatome indicated by the arrow?

A- knee jerk **V**

B- ankle jerk



4- A case of patient had lumbar canal stenosis (this information was not written in the question), according to difference between vascular and neurological claudication choose the true answer

a Downhill more painful **V**



5- Salter harris Classification:

A. Type 1

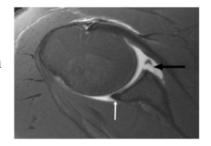
B. Type 2

C. Type 3 🔽



6A. anterior inferior glenoid labrum injury, Bankart leasion





7- what is the treatment?

A- cast below the elbow \checkmark

B- cast above the elbow

C- reduction

8- All of the following can cause this except:

a. - clergyman bursa 🗸

B- baker cyst





9- your diagnosis?

Dupuytren's contracture





10- Cause of this fracture, and what is the type?

A- eversion, Weber classification B- inversion, Weber classification



11- dx ? Segmental fracture ✓



12- Child came to the ER with his parents complaining of hip pain since 24 hours, he is stable, he has slightly high temperature, wbc:120000,ESR:80, what is the first thing you will do? a-NSAIDs b- antibiotic c-admission and observation d- arthrotomy and wash out ve-analgesia



- 13- All these muscles contributes to foot dorsiflexion except:
- a. peroneus tertus
- b. Tibialis anterior
- c. plantaris 🔽
- d. extensor hallucis
- e. extensor digitorum profundus

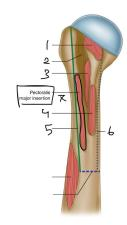


14- Dx ? Osteochondroma ✓



- 15- name the muscle insertion in 7?
- A- Deltoid
- B- pectoralis major <a>

- C- lattismus Dorsi



16- all true except?

1st metatarsal is in valgus position 🗸





17- All of these are late complications except

a. sciatic nerve injury 🗸

b. Necrosis



18- Which of these symptoms won't be associated with this picture?
A- Genu valgus



B- crepitation C- knee swelling

D- pain

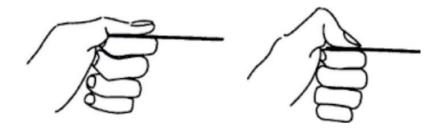


19- what is the cause of this positive test?

A- injury in medial side of forearm \checkmark



B- flexor tendon injury



20- Which of the following is false? A-Its insert to medial cuneiform and second metatarsal bone 2 🗸

B-cause foot dorsiflexion

c-supplied by deep fibular nerve

p-originate from Lateral tibial condyle, Superior two thirds of the lateral surface of tibia, Anterior surface of interosseous membrane, Deep surface of deep fascia of the leg, Anterior intermuscular septum.